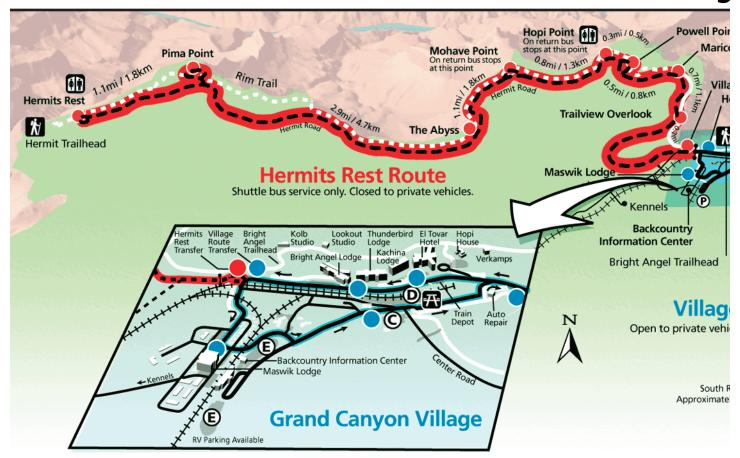
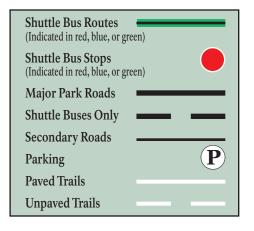
# Grand Canyon South Rim (March 1 - May 21, 2004) Shuttle Bus Routes, Points of Interest, and Parking



#### **Hermits Rest Route Village Route Free Shuttle Buses**

Free shuttle buses operate on three routes at Grand Canyon National Park: Hermits Rest Route (indicated in red on the map above), Village Route (blue), and Kaibab Trail Route (green). No tickets are required, and bus stops are clearly marked throughout the park by signs.

Buses may be white, white with a green stripe, or brown and tan. The route is indicated by a colored square near each door. Many buses also display the route name on the front or side of the bus. Pets are not permitted on buses.





Buses provide transportation between the Village Route Transfer and Hermits Rest (eight miles) with stops at eight canyon overlooks.

Buses stop only at Hermits Rest, Mohave, and Hopi Point on return.

### 75 Minutes Round Trip (without getting off bus)

Buses run every 30 min 4:30 am to 7:30 am Buses run every 15 min 7:30 am to sunset Buses run every 30 min sunset to one hour after sunset

#### April and May

Buses run every 30 min 4:30 am to 7:30 am Buses run every 10-15 min 7:30 am to sunset Buses run every 30 min sunset to one hour after sunset

Hermit Road is rough. Visitors with back or hip problems may find it more comfortable to ride in the front bus rather than in the trailer.



Buses provide transportation between Canyon View Information Plaza, Yavapai Point, hotels, restaurants, campgrounds, parking lots,

and other facilities in the Village area. This is not a scenic route, but rim views are available a short walk from many stops.

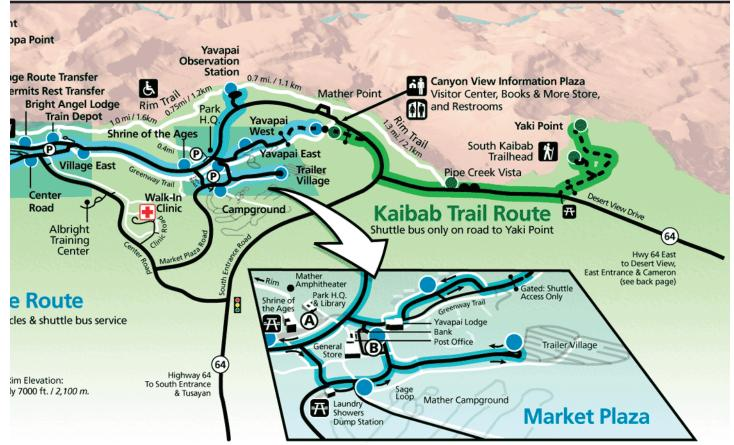
### **60 Minutes Round Trip** (without getting off bus)

#### March, April, and May

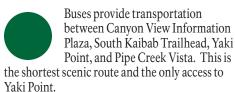
Buses run every 30 min 4:30 am to 6:30 am Buses run every 15 min 6:30 am to 7:30 pm Buses run every 30 min 7:30 pm to 10:00 pm







### **Kaibab Trail Route**



# 30 Minutes Round Trip (without getting off bus)

March, April, and May
Buses run every 30 min 4:30 am to 6:30 am
Buses run every 15 min 6:30 am to 6:00 pm
Buses run every 30 min 6:00 pm to one hour after

#### **Hikers' Express**

An early morning shuttle picks up hikers at Bright Angel Lodge and Maswik Lodge and travels directly to the South Kaibab Trailhead daily at:

March: 7:00 am, 8:00 am, 9:00 am. April: 6:00 am, 7:00 am, 8:00 am May: 5:00 am, 6:00 am, 7:00 am

### **Parking**

Parking is available in lots throughout Grand Canyon Village. Please avoid parking along the roadside except where signs or lines on the road indicate that it is permissible. Location of the lots is indicated on the map above.

Lot A: Near Park Headquarters (administrative offices) and Shrine of the Ages. Large lot that frequently has available spots.

Lot B: Near the businesses in Market Plaza. This is the largest lot, but tends to fill early.

Lot C: This small lot near the intersection of Center and Village Loop Roads may have sites when others do not.

Lot D: Unpaved lot along the railroad tracks in the middle of the Grand Canyon Village historic district.

Lot E: Near the Backcountry Information Center. Portions of the lot are inaccessible due to construction.

Easily accessible shuttle bus stops are located in or near all parking areas.

## **Accessibility**

An accessibility permit, allowing access to some areas closed to public traffic, is available at entrance gates, the Visitor Center at Canyon View Information Plaza, Yavapai Observation Station, Kolb Studio, El Tovar concierge desk, and the Bright Angel Lodge, Yavapai Lodge, and Maswik Lodge transportation desks.

Accessible shuttle buses are available in response to requests made the day prior. Call (928) 638-0591.

Visitors with accessibility considerations may use the shuttle that operates between Mather Point and Canyon View Information Plaza 7:30 am to 5:30 pm.

## **Bicyclist Warning**

Bicycles are permitted on all paved and unpaved park roads and the new Greenway Trail. They are prohibited on all other trails, including the Rim Trail. Bicyclists must obey all traffic regulations. Always ride single file with the flow of the traffic. See and be seen: wear bright colors and a helmet.